This article was downloaded by: On: 24 January 2011 Access details: Access Details: Free Access Publisher Taylor & Francis Informa Ltd Registered in England and Wales Registered Number: 1072954 Registered office: Mortimer House, 37-41 Mortimer Street, London W1T 3JH, UK



Journal of Macromolecular Science, Part A

Publication details, including instructions for authors and subscription information: http://www.informaworld.com/smpp/title~content=t713597274

Arylsulfone Derivatives of Polystyrene Arijit Dasgupta^a; Everett R. Santee Jr.^a; H. James Harwood^a

^a Institute of Polymer Science The University of Akron, Akron, Ohio

To cite this Article Dasgupta, Arijit, Santee Jr., Everett R. and Harwood, H. James(1986) 'Arylsulfone Derivatives of Polystyrene', Journal of Macromolecular Science, Part A, 23: 1, 87 — 96 To link to this Article: DOI: 10.1080/00222338608063377 URL: http://dx.doi.org/10.1080/00222338608063377

PLEASE SCROLL DOWN FOR ARTICLE

Full terms and conditions of use: http://www.informaworld.com/terms-and-conditions-of-access.pdf

This article may be used for research, teaching and private study purposes. Any substantial or systematic reproduction, re-distribution, re-selling, loan or sub-licensing, systematic supply or distribution in any form to anyone is expressly forbidden.

The publisher does not give any warranty express or implied or make any representation that the contents will be complete or accurate or up to date. The accuracy of any instructions, formulae and drug doses should be independently verified with primary sources. The publisher shall not be liable for any loss, actions, claims, proceedings, demand or costs or damages whatsoever or howsoever caused arising directly or indirectly in connection with or arising out of the use of this material.

J. MACROMOL. SCI.-CHEM., A23(1), pp. 87-96 (1986)

Arylsulfone Derivatives of Polystyrene

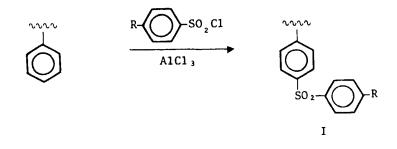
ARIJIT DASGUPTA, EVERETT R. SANTEE JR., and H. JAMES HARWOOD

Institute of Polymer Science The University of Akron Akron, Ohio 44325

ABSTRACT

Arylsulfonyl chlorides have been found to react quantitatively with polystyrene in the presence of Friedel-Crafts catalysts at room temperature. Polymers having the general structure I, where R = H, CH_3 , Cl, Br, F and OCH_3 , were prepared and characterized

by NMR and IR spectroscopy, differential scanning calorimetry (DSC), gel permeation chromatography (GPC), and thermogravimetric analysis (TGA).



Copyright © 1986 by Marcel Dekker, Inc.

INTRODUCTION

Polystyrene is known to be readily substituted by electrophilic reagents. It is easily nitrated [1], brominated [2], iodinated [3], acylated [4], chloromethylated [5], sulfonated [6], and phosphorylated [7]. Such electrophilic substitutions often occur quantitatively with a high preference for the p-position. In view of this, it is surprising that no studies on the reaction of polystyrene with alkyl- or arylsulfonyl chlorides in the presence of Friedel-Crafts catalysts have been reported. The preparation of aryl sulfones and diaryl sulfones by the Friedel-Crafts reaction is, of course, well known [8, 9] and has been used for the preparation of poly(arylene sulfones) by polycondensation [10-13]. However, the only aryl sulfone derivatives of polystyrene that are known have been prepared by homopolymerization of the corresponding styrene derivatives [14] or by derivatization of poly(styrenesulfonyl chloride) [15].

During the course of studies on the methine proton resonance spectra of polystyrene derivatives [16], we had occasion to prepare a number of arylsulfone derivatives of polystyrene via the Friedel-Crafts reaction. The purpose of this paper is to present the results obtained and to report some of the properties of the arylsulfone derivatives that were prepared.

Experimental

Polystyrene having a number-average molecular weight of 153,000 was prepared in low conversion (20%) by bulk polymerization at 60° C using 1 wt% benzoyl peroxide as initiator. It was reprecipitated twice from chloroform solution into methanol. The sulfonyl chlorides employed in this study were obtained from the Aldrich Chemical Company.

Sulfonation Procedure

Methylene chloride (50 mL), anhydrous aluminum chloride (3.17 g, 0.02376 mol), and the aromatic sulfonyl chloride (0.0216 mol) were introduced under nitrogen into a carefully dried 250 mL flask. The mixture was stirred for 30 min at room temperature. A clear pale yellow solution was obtained. A solution of polystyrene (1.50 g, 0.0144 mol of repeating units) in methylene chloride (25 mL) was then added slowly to the stirred reaction mixture during 20 min. An immediate coloration (varying from orange to red) was observed, which darkened with time. The reaction mixture was stirred at room temperature for 48 h and was then poured into a mixture of ice and 10% hydrochloric acid. After the ice had melted, the organic layer was separated and slowly added to methanol to precipitate the product. This was collected by filtration, washed with water, dried, and reprecipitated twice from chloroform solution into methanol. The product was then dried under vacuum at 40° for 24 h.

Polymer Characterization

400-MHz ¹H-NMR spectra of the sulfonated polymers in CDCl₂

solution (2% w/v) were recorded at 50°C using a Varian XL-400 NMR spectrometer. A pulse width of 90° and an acquisition time of 2.0 s were used. Four transients were accumulated in each case. Resonance areas were measured by cutting and weighing spectra tracings. Infrared spectra of the polymers dispersed in KBr pellets or in the form of films cast from chloroform solution were recorded on a Perkin-Elmer 521 infrared spectrometer.

GPC measurements were made with a Waters Ana-Prep instrument that was equipped with a seven-column Styragel set with a continuous porosity range of 2×10^3 to 5×10^6 Å. THF was employed as the solvent, and a calibration based on polystyrene samples was used to characterize the approximate molecular weights and molecular weight distributions of the polymers.

Intrinsic viscosities in THF solution of most of the polymers were measured at 30°C with a Cannon-Ubbehode viscometer. These values were obtained by extrapolating $\eta_{\rm SD}/c$ vs c and $\ln \eta_{\rm r}/c$ vs c plots to

zero concentration. Chloroform was used when poly(4-(4'methoxybenzenesulfonyl)styrene) was studied.

Glass transition temperatures (T_g) were determined from DSC

thermograms that were recorded on a Du Pont 1090 differential scanning calorimeter. Measurements were made by using 10 mg of each sample under nitrogen at a heating rate of $10^{\circ}C/min$. The intersection method [17] was used to determine the T_g as this gave the best reproducibility.

Thermal stability measurements were made on a Du Pont 951 thermogravimetric analysis apparatus with the samples under nitrogen, with a heating rate of 20° C/min. The thermal decomposition temperature was taken as the point where rapid decomposition just started.

RESULTS AND DISCUSSION

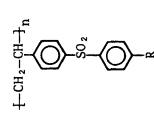
Conditions previously reported for the acylation of polystyrene [4] were found to be suitable for the reaction of polystyrene with arylsulfonyl chlorides. The reactions occurred almost quantitatively when R was H, CH_3 , OCH_3 , Cl, Br, and F, based on the yields of recovered products and on the proportion of aromatic proton resonance areas observed in the ¹H-NMR spectra of the products. Table 1 lists the poly-(arylsulfonylstyrenes) prepared along with intrinsic viscosities, molecular weights as estimated by GPC, glass transition temperatures, thermal decomposition temperatures, and relative NMR resonance areas.

The glass transition temperatures of the polymers range from 153 to 177° C and are influenced by the size of the substituent R. The polymers decomposed rapidly at 300-365°C, which is lower than the ther-

Downloaded At: 19:12 24 January 2011

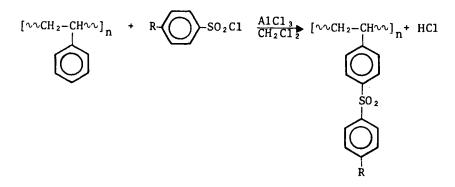
TABLE 1. Properties of Arylsulfonated Polystyrenes

90



							Aromati resonance	Aromatic proton resonance area $(\%)$
ж	$[\eta]^{\mathbf{a}}$	d n n	d w W	$\overline{M}_w/\overline{M}_n$	T _g (°C)	T_{dec} (°C)	Observed	Calculated
Н	0.33	140,000	381,000	2.7	153	340	68,8	75.0
CH_3	0.36	155,000	260,000	1.7	169	325	54.6	57.1
och ₃	0.50	ı	ı	ı	164	360	55.5	57.1
, Н	0.15	60,000	173,000	2.9	176.5	325	68.3	72.7
ပ	0.14	44,000	160,000	3.6	169	330	65.9	72.7
Br	0.21	105,000	478,000	4.5	172	335	69.0	72.7
aIn 7 bBas	THF at 30 sed on GP)°C. The valu C data obtain	le for the pare	ent polystyre ts the solven	t at 30°C. /	a In THF at 30°C. The value for the parent polystyrene sample was 0.65. ^b Based on GPC data obtained with THF as the solvent at 30°C. A polystyrene calibration was used.	alibration was	s used. Mn
and \overline{M}_{w}	values f	or the parent	t polystyrene	were 153,0	00 and 230,	and $\overline{\mathrm{M}}_{\mathrm{W}}$ values for the parent polystyrene were 153,000 and 230,000, respectively.	ely.	

DASGUPTA, SANTEE, AND HARWOOD

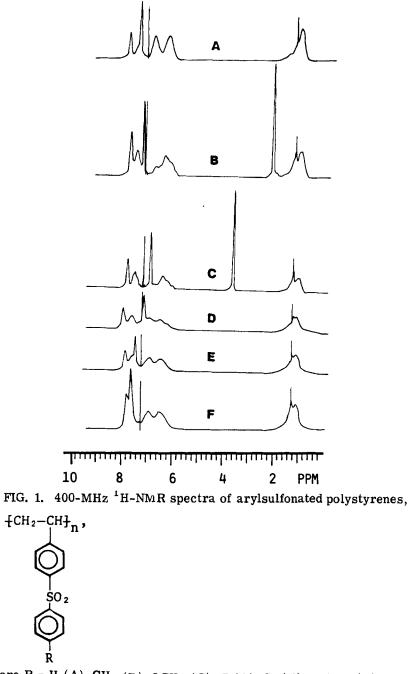


mal decomposition temperature of polystyrene $(375^{\circ}C)$ under the same conditions. This is believed to be a manifestation of the weakness of carbon-sulfur linkages, which has already been noted for polysulfones prepared by condensation polymerization.

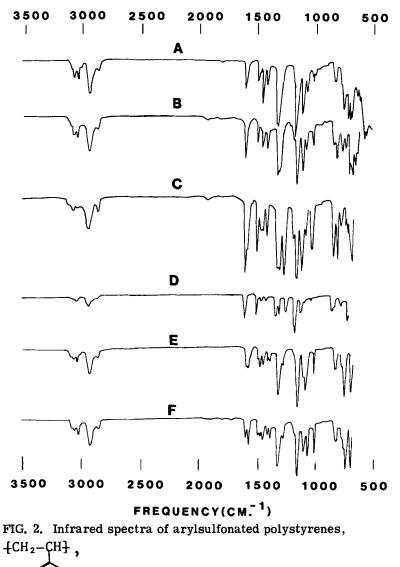
Figure 1 shows the 400-MHz ¹H-NMR spectra of the arylsulfonated polystyrenes prepared in this study. In contrast to the behavior of acetylated polystyrene [18], the methine proton resonances of the polymers are not separated from the methylene proton resonances. The aromatic proton resonances of the polymers consist of many signals due to a combination of spin-coupling and tacticity effects, and perhaps also due to the presence of substitution on meta as well as para positions of the parent polymer. Based on the strong tendency noted for para-substitution in other electrophilic substitutions of polystyrene, this latter possibility is considered remote, however. The highest field resonance area in each aromatic resonance pattern is attributed to protons that are ortho to the polymer backbone, but definite assignments cannot be made at this time for the other signals.

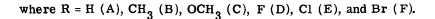
The infrared spectra of the polymers are shown in Fig. 2. In all cases they contain strong absorptions characteristic of O=S=O stretching. An antisymmetric doublet (1290 and 1310 cm⁻¹) was noted in the spectra of most of the polymers, but a sharp singlet occurred in this region in the case of the p-chlorobenzenesulfonated and p-bromobenzenesulfonated derivatives. In all cases a strong symmetric O=S=O absorption was noted at 1140 cm⁻¹. The p-methoxybenzenesulfonated and p-fluorobenzenesulfonated derivatives showed, in addition, characteristic OCH₂ (1250 cm⁻¹) and C-F (1220 cm⁻¹) absorptions.

The intrinsic viscosities of the arylsulfonated derivatives are lower than that of the parent polymer. This is partly due to the change in polymer-solvent interaction that results from incorporating highly polar sulfone groups in a polymer. However, it is also possible that some viscosity reduction may be due to chain degradation. Polystyrene and its derivatives are known to degrade under conditions that enable carbenium ions to be generated on their backbones, viz.

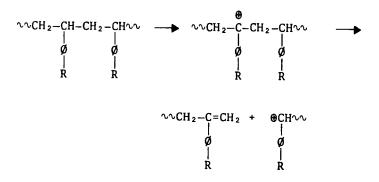


where R = H (A), CH_3 (B), OCH_3 (C), F (D), Cl (E), and Br (F).





<u></u>\$0₂



This might occur as shown below during arylsulfonation reactions:

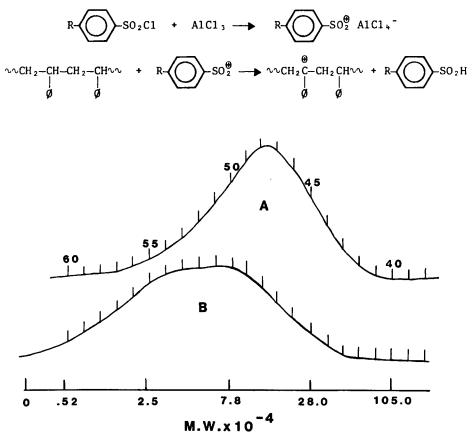


FIG. 3. Comparison of GPC chromatograms of parent polystyrene (A) and its p-bromosulfonated derivative (B).

If this is the case, it is interesting that the reaction is most pronounced with p-halobenzenesulfonyl chlorides, which may be expected to give the most electrophilic intermediates.

The GPC results also indicate that the arylsulfonated polymers are either more tightly coiled than the parent polystyrene or degraded. In addition, the arylsulfonated products have broader molecular weight distributions than the parent polystyrene, except for the p-toluenesulfonated derivative. This is evident from the comparison shown in Fig. 3, and from the $\overline{M}_w/\overline{M}_n$ ratios given in Table 1. This might also be a consequence of the backbone degradation reactions discussed above, since polystyryl carbenium ions generated by chain degradation processes might alkylate unsubstituted styrene units and cause the products to have branched structures. This could result in increased $\overline{M}_w/\overline{M}_m$ ratios.

ACKNOWLEDGMENT

The authors are grateful to the National Science Foundation for partially supporting this work (DMR 83-03739).

REFERENCES

- H. Zenftman and A. Mclean, British Patent 616,453 (January 21, 1949).
- [2] T. Saegusa and R. Oda, J. Chem. Soc., Jpn., 58, 700 (1955).
- [3] V. D. Braun, Makromol. Chem., 30, 85 (1959).
- [4] W. O. Kenyon and G. P. Waugh, J. Polym. Sci., 32, 83 (1958).
- [5] G. D. Jones, Ind. Eng. Chem., 44, 2686 (1952).
- [6] H. S. Makowski, R. D. Lundberg, and G. S. Singhal, U.S. Patent 3,870,847 (1975).
- [7] F. Popescu, Rev. Roum. Chim., 14, 1525 (1969).
- [8] D. H. Chadwick, U.S. Patent 2, 781, 402 (February 12, 1957).
- [9] G. Holt and B. Pagdin, J. Chem. Soc., p. 258 (1960).
- [10] J. Dewing, British Patent 927,822 (June 6, 1963).
- [11] S. M. Cohen and R. H. Young, <u>J. Polym. Sci., Part A-1</u>, <u>4</u>, 722 (1966).
- [12] G. F. L. Ehlers, R. L. Buchenauer, and J. L. Burkett, <u>Ibid.</u>, <u>5</u>, 1802 (1967).
- [13] H. A. Vogel, Ibid., 8, 2503 (1970).
- [14] W. Kleeberg and G. Suchardt, German Patent 1,064,720 (September 3, 1959).

- [15] D. D. Reynolds and J. A. Cathcart, U.S. Patent 2,725,368 (November 29, 1955).
- [16] D. L. Trumbo, T. K. Chen, and H. J. Harwood, <u>Macromolecules</u>, 14, 1138 (1981).
- [17] M. D. Griffiths and L. J. Maisey, Polymer, 17, 869 (1976).

Received August 27, 1984